

# EST3 Cabinets and Chassis

3-CAB series,3-RCC series,3-CHAS7 series, BC-1



## Overview

EST3 has a wide selection of cabinet arrangements allowing the greatest use of EST3's flexible modular design. Lobby enclosure wallboxes are manufactured from #14 AWG cold rolled steel with a gray baked enamel finish. Lobby enclosure doors are manufactured from #14 AWG cold rolled steel and have a modern contoured door design with integral viewing window. The exception is the small lobby enclosure 3-CAB5. The 3-CAB5 wallbox and non-contoured door are #16 AWG cold rolled steel. Lobby enclosure doors come with gray baked enamel or optional red baked enamel finishes. The EST3 lobby enclosures back boxes, doors and chassis units are ordered and shipped separately. The 3-CAB5 lobby enclosure comes complete with door and back box providing space to mount five local rail modules.

The EST3 remote closet cabinet design allows the installation of control panel electronics in electrical closets. The remote closet cabinets have left hand hinged doors and are available with red finish only. Optional display modules used for system diagnostics display, mount behind the closet cabinet door and are not visible with the door closed.

## Standard Features

- Right or left hand hinging of doors
- Lag and Keyway holes for quick mounting
- Attack rated door for security applications
- Knockouts for 3/4 inch conduit
- Attractive contour door design on lobby enclosures
- Combination flush or surface mounting lobby enclosure design
- Remote closet cabinets for electrical closet mounting support up to 65 AMP hour batteries
- Optional earthquake hardening: OSHPD seismic pre-approval for component Importance Factor 1.5

# Application

### Lobby Enclosures

EST3 lobby enclosures provide space for control, monitoring and display modules where they remain visible even with the door closed and secure. Ideal for mounting in lobby's where appearance is important, maximum mounting flexibility is provided with doors that will mount for right or left hand opening. Lobby enclosures come in several sizes to match individual project requirements.

The **3-CAB5 series** semi-flush or surface mounts. A built in rail assembly provides space for up to five local rail modules, no chassis assembly needed. Back space for 1-1/2 footprints gives room for a power supply and a 1/2 footprint module and 10 AH batteries. The local rail module spaces provide room for amplifiers, common control and annunciation modules.

The **3-CAB7** semi-flush or surface mounts and has a contoured front door with viewing window. Space is provided for two 17 AH batteries and one chassis assembly providing seven local rail module spaces.

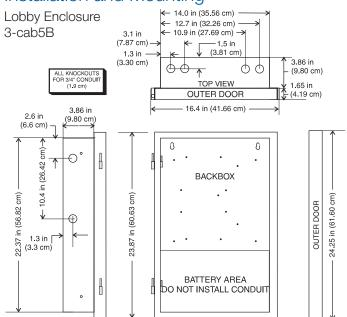
The **3-CAB14** semi-flush or surface mounting and has a contoured front door with viewing window. Space is provided for two 17AH batteries and two chassis assemblies each providing seven local rail module spaces.

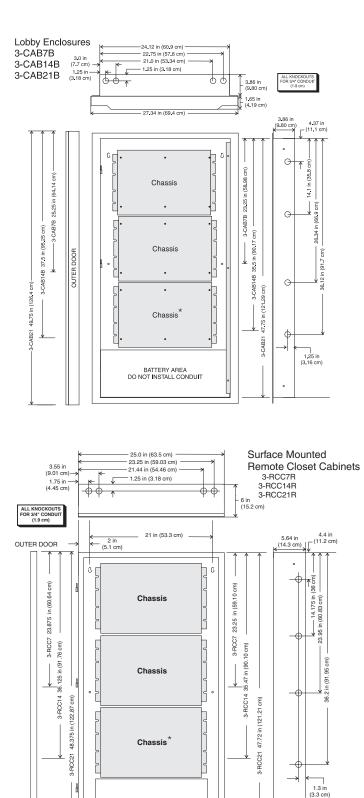
The **3-CAB21** semi-flush or surface mounts and has a contoured front door with viewing window. Space is provided for two 17AH batteries and three chassis assemblies each providing seven local rail module spaces.

#### **Remote Closet Cabinets**

Remote closet cabinets provide an economical way of installing equipment in locations where esthetics are not paramount, like electrical closets. You can have optional display modules used for system diagnostics display mounted behind the front door. These display modules will not be visible with the door closed. Remote closet cabinets are surface mounting and come in sizes providing space for one to three chassis with room for standby batteries. A UL Listed attack rated door having a 2-minute rating is available for the 3-RCC7R cabinet. This door is required for security applications.

## Installation and Mounting



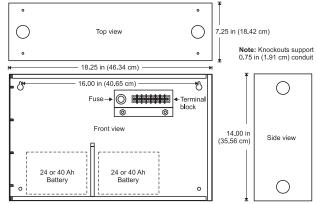


\* The lower mounting space can be used for an MN-BRKT1 bracket, which holds MNEC interface equipment including an MN-NETSW1 Ethernet network switch, an MN-ABPM Audio bridge, an MN-FVPN VoIP module, and an MN-COM1S Communications module.

BATTERY AREA DO NOT INSTALL CONDUIT

.625 in (1.6 cm)

## **BC-1** Dimensions



# Ordering Information

Catalog Number	Description	Equipment Mounting Space	Battery Space	Ship Wt. Ib. (Kg)
Labby Englacy				
LODDY Enclosu	res — Outer doors with viewing window		1	
3-CAB5	Cabinet w/Wallbox, door and chassis	Five local rail modules One footprint and ½ footprint module	Two - 12V10A	30 (13.6)
3-CAB7B	Wallbox only	One Chassis	Four - 6V8A Two - 12V10A Two -	30 (13.6)
3-CAB7B-E	Wallbox only, EN54* certified CE	1 Chassis	12V17A	30 (13.6)
3-CAB7D(R)	Inner and outer doors for 3-CAB7B			10 (4.5)
3-CAB7D(R)-E	Inner & outer doors for 3-CAB7B, EN54*, CE		N/A	10 (4.5)
3-CAB14B	Wallbox only	Two Chassis	Four - 6V8A Two - 12V10A Two - 12V17A	42 (19.1)
3-CAB14B-E	Wallbox only, EN54* certified CE	2 Chassis		42 (19.1)
3-CAB14D(R)	Inner and outer doors for 3-CAB14B	N1/A		15 (6.8)
3-CAB14D(R)-E	Inner & outer doors for 3-CAB14B, EN54*, CE		N/A	15 (6.8)
3-CAB21B	Wallbox only	Three Chassis	Four - 6V8A Two - 12V10A Two -	55 (25)
3-CAB21B-E	Wallbox only, EN54* certified CE	3 Chassis	12V17A	55 (25)
3-CAB21D(R)	Inner and outer doors for 3-CAB21B	- N/A		20 (9.1)
3-CAB21D(R)-E	Inner & outer doors for 3-CAB21B, EN54*, CE			20 (9.1)

#### Remote Closet Enclosure - No viewing window

nemote closet	Enclosure – No viewing window			
3-RCC7R	Red wallbox and door	One Chassis Four - 6V8A, Two - 12V10A Two - 12V17A, Two - 12V50A	37.5 (17)	
3-RCC7R-E	Red wallbox and door, EN54* certified CE		Two - 12V17A, Two - 12V50A	37.5 (17)
ATCK	Attack rated door for 3-RCC7R	N/A		26 (11.8)
3-RCC14R	Red wallbox and door	Two Chassis	Four - 6V8A Two - 12V10A, Two - 12V17A Two - 12V50A, Two - 12V65 <sup>2</sup>	53 (24)
3-RCC14R-E	Red wallbox and door, EN54* certified CE			53(24)
3-RCC21R	Red wallbox and door			70 (31.8)
3-RCC21R-E	Red wallbox and door, EN54* certified CE			70 (31.8)

#### **Chassis Assemblies**

Takes one chassis space in wallbox, provides space for 7 local rail modules, up to two power supplies, and a ½ footprint module.	8.4 (3.8)
Takes one chassis space in wallbox, provides an audio source unit /w microphone and an inner door filler plate.	15 (6.8)
Takes one chassis space in wallbox, provides an audio source unit /w microphone and four local rail module spaces.	15 (6.8)
Takes one chassis space in wallbox, provides an audio source unit /w microphone and Firefighters Telephone	20 (9.1)
Takes one chassis space in wallbox, provides Firefighters Telephone Control unit and inner door filler plate.	15 (6.8)
Takes one chassis space in wallbox, provides mounting for MNEC interface equipment	4.0 (1.8)
Mounting bracket for FSB-PC communications bridge. Allows FSB-PC to mount on the side of a Chass7	1.0 (0.45)
	module.   Takes one chassis space in wallbox, provides an audio source unit /w microphone and an inner door filler plate.   Takes one chassis space in wallbox, provides an audio source unit /w microphone and four local rail module spaces.   Takes one chassis space in wallbox, provides an audio source unit /w microphone and Firefighters Telephone   Takes one chassis space in wallbox, provides an audio source unit /w microphone and Firefighters Telephone   Takes one chassis space in wallbox, provides Firefighters Telephone Control unit and inner door filler plate.   Takes one chassis space in wallbox, provides mounting for MNEC interface equipment

#### more...

#### Notes:

- All lobby enclosures, wallboxes and doors have a textured gray enamel finish; outer doors are available in red by adding the suffix "R" to the catalog number, i.e. 3-CAB7DR.
- 2. Remote closet cabinets will support 65 AH batteries with the use of the 3-BATS Battery Shelf, which reduces the enclosure's chassis capacity by one chassis.
- The EST3 is modularly listed under the following standards: UL 864 categories: UOJZ, UOXX, UUKL and SYZV, UL 2572, UL 294 category ALVY, UL 609 category AOTX, UL 636 category ANET, UL 1076 category APOU,

UL 365 category APAW, UL 1610 category AMCX, UL 1635 category AMCX ULC-S527, ULC-S301, ULC-S302, ULC-S303, ULC-S306, ULC/ORD-C1076, ULC/ORD-C633

Please refer to EST3 Installation and Service Manual for complete system requirements.

\* EN54-2:1997+A1 and EN54-4:1997+A1:2002+A2 pending

\*\* Add "-CC" for City of Chicago.



#### Detection & alarm since 1872

U.S. T 888-378-2329 F 866-503-3996

Canada Chubb Edwards T 519 376 2430 F 519 376 7258

Southeast Asia T : +65 6391 9300 F : +65 6391 9306

India T : +91 80 4344 2000 F : +91 80 4344 2050

Australia T +61 3 9239 1200 F +61 3 9239 1299

Europe T +32 2 725 11 20 F +32 2 721 86 13

Latin America T 305 593 4301 F 305 593 4300

utcfireandsecurity.com

© 2010 UTC Fire & Security. All rights reserved.

Accessories			
3-BATS	Battery Shelf for RCC Enclosures. Takes one chassis space. Room for up to one 65 AH or two 50 AH batteries.		
BC-1	Battery Cabinet - supports up to two 40 amp hour batteries.		
3-BTSEN	Battery sensor/distribution module		
BC-1EQ	BC-1 - Seismic Battery hold down for BC-1. Supports up to two 40 Ahr batteries. Order BC-1 Separately.		
3-CABEQ	3-CAB - Seismic Battery hold-down for 3-CAB 7, 14 or 21. Supports two 1 2V batteries from 10 Ah up to 18 Ah. Comes with EST3 Chassis hardening hardware and instructions. Order 3-CAB7, 3-CAB14 or 3-CAB21 separately. See note 1.		
3-RCCEQ50	3-RCC series - Seismic Battery hold-down. Supports one set of two 50 Ah batteries. Comes with EST3 Chassis hardening hardware and instructions. Order 3-RCCxxR separately. See note 1.		
3-RCCEQ65	3-RCC series cabinet - Seismic Battery hold-down. Supports one set of two 65 Ah batteries (one battery in bottom of cabinet, one battery mounted on 3-BATS). Order 3-RCCxxR cabinet and 3-BATS separately. See note 1.		
3-TAMP	Tamper switch for 3-CAB7, 3-CAB14 and 3-CAB21 cabinets. Mounts to side of cabinet.		
3-TAMP5	Tamper switch for 3-CAB5. Mounts to side of cabinet.		
3-TAMPRCC	3-TAMPRCC Tamper Switch for RCC series cabinets. Mounts to side of cabinet.	0.5 (.2)	

1. For earthquake anchorage, including detailed mounting weights and center of gravity detail, please refer to Seismic Application Guide 3101676. Approval of panel anchorage to site structure may require local AHJ, structural, or civil engineer review.

05-18-11