

LIFE SAFETY $\mathscr G$ INCIDENT MANAGEMENT

Signal Master G1M Series





0201

Overview

The Signal Master is a simple-to-use accessory that adds enhanced features to Genesis strobes and horn-strobes as well as Enhanced Integrity strobes. It is a dual-purpose module that provides precision synchronization for connected strobes, and independent control for connected Genesis horns over a single pair of wires.

All Genesis and Enhanced Integrity strobes are self-synchronizing. When installed with the Signal Master, strobe flashes from devices on the same circuit are synchronized to within 10 milliseconds of each other *indefinitely*. This exceeds the latest UL 1971 requirements in effect as of November 2000, which specify this level of synchronization over only two hours.

When installed with Genesis horn-strobes, the Signal Master permits independent horn control (on, off, and coded signals) over a single pair of wires. Two methods of horn control are available: traditional NAC signal silence; or, normally-closed contact. Both methods may be used to silence horns without turning off strobes on the same circuit. Note: independent horn control is available for horn-strobes only. G1-P Series steady horns are not compatible with this feature.

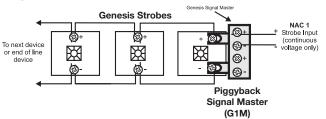
Two mounting options ensure trouble-free installation of the Signal Master Module. The "snap-on" piggyback model doesn't require a separate electrical box. It simply snaps to the back of the first signal on the circuit. The remote mount model mounts in a North American 2½ inch (64 mm) deep one-gang box. It may also be mounted to any SIGA-MP mounting plate, or directly to the rails provided inside BPS Remote Booster Power Supply cabinets.

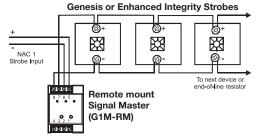
Standard Features

- Compatible with Genesis and Enhanced Integrity products
- Provides UL 1971 compliant synchronization for all strobes on the same circuit
- Delivers independent horn control for horn-strobes over twowire Genesis circuits. Two methods of horn control available: traditional NAC signal silence or normally-closed contact.
- · Convenient snap-on or single-gang remote models
- Only one module required per circuit
- 3 amp rating (G1M-RM only)

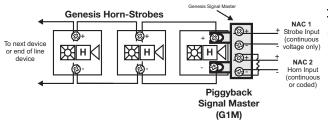
Class B Wiring

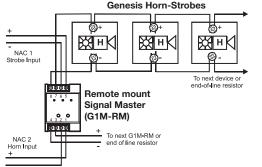
Synchronized Strobes...





Horn silence and synchronization with two NACs...

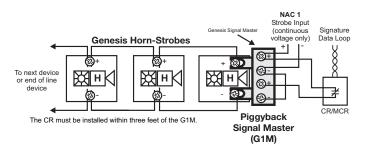


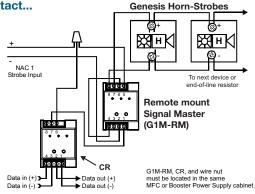


Notes

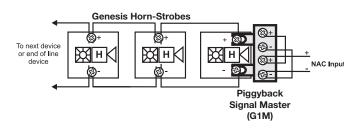
- Only one Signal Master is required for each horn, strobe, or horn-strobe circuit.
- The strobe circuit of the Signal Master requires a dedicated NAC. Strobe NAC circuit must be continuous in alarm mode.
- The Horn circuit of the Signal Master can be cascaded with other Genesis Signal Master modules on one NAC.
- When determining allowable wire resistance, refer to voltage rating of the Genesis Signal Master, the signaling device, and the control panel specifications. For synchronization, maximum allowable resistance between any two devices in the same viewing area is 20 Ohms.

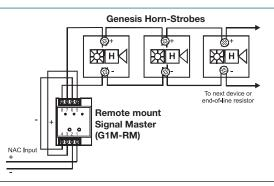
Horn Silence and synchronization with one NAC and one dry contact...



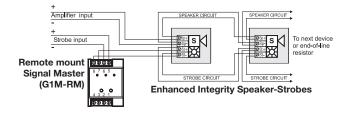


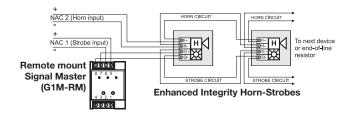
Synchronization with one NAC...



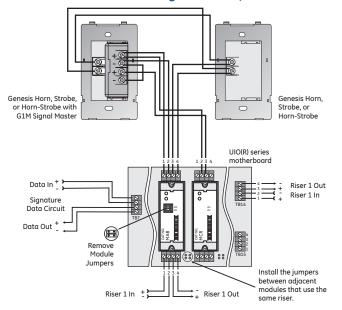


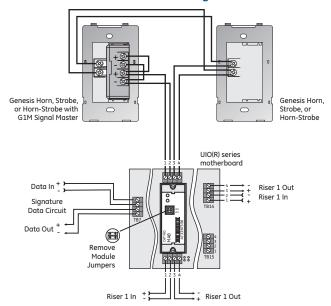
Enhanced Integrity Horn-strobes and Speaker-strobes...



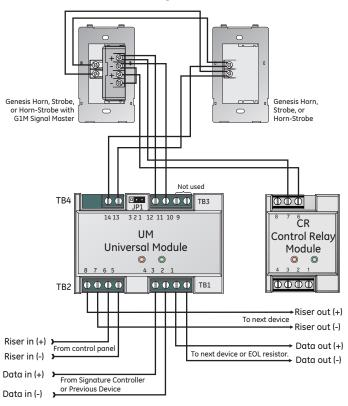


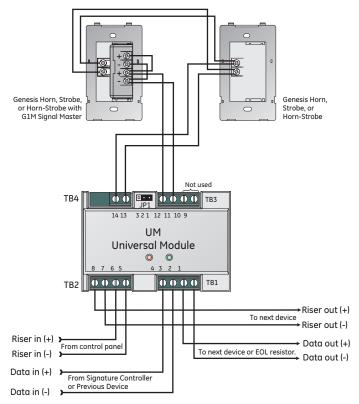
Class A w/ Horn Silence using SIGA-MAB, SIGA-MCR modules Class A without Horn Silence using a SIGA-MAB module





Class A with Horn Silence using SIGA-UM and SIGA-CR modules Class A without Horn Silence using a SIGA-UM module







LIFE SAFETY & INCIDENT MANAGEMENT

Contact us...

Email: edwards.fire@fs.utc.com Web: edwards-fire.com

1016 Corporate Park Drive Mebane, NC 27302

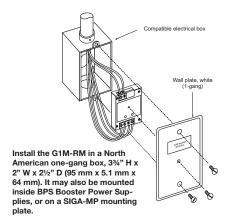
EDWARDS is a registered mark in the United States and other countries.

© 2018 United Technologies Corporation. All rights reserved.

Mounting



Install the G1M Signal Master by sliding the spade connectors into the terminals on the back of the signal.



Specifications

	G1M piggyback model	G1M-RM remote mount model	
Mounting	Snaps to back of Genesis device	North American one-gang boxes 3%" H x 2" W x 2½" D (95 mm x 5.1 mm x 64 mm) and 1½ inch (38 mm) deep 4 inch square boxes with one-gang covers, and SIGA-MP mounting plates	
Wire Connections	#18 to #12 AWG (0.75 mm² to 2.5 mm²)		
Circuit Rating	2 amps maximum	3 amps maximum	
Agency Listings/Approvals	UL 1971, UL 1638, UL 464, ULC S525, ULC S526, MEA, FM, CSFM, CE, FCC.		
Synchronization	One flash per second within 10 milliseconds indefinitely. Exceeds UL 1971 requirements.		
Operating voltage	16 - 33 Vdc, 16 - 33 Vfwr		
Current Draw	33 mA		
Operating temperature range	32 - 120 °F (0 - 49 °C)		
Operating humidity range	0 - 93% RH		

Note: independent 2-wire horn control is available for horn-strobes only. G1-P Series steady horns are not compatible with this feature.

Ordering Information

Catalog Number	Description	Ship Wt., Ibs (kg)	
G1M	Genesis Signal Master Snap-on piggyback	- 0.2 (0.1)	
G1M-RM	Genesis Signal Master Remote Mount (1-gang)	0.2 (0.1)	
SIGA-MB4	Transponder Mounting Bracket (allows for mounting two 1-gang modules in a 2-gang box)	0.4 (0.15)	