5 Simplex

UL, ULC Listed; FM, CSFM, and MEA (NYC) Approved*

True Alert® Notification Appliances

Visible Notification Appliances for Free-Run Operation

Features

24 VDC powered xenon flashtube visible notification appliance (strobe) for wall mounting:

- UL listed to Standard 1971
- Models are available with 15, 75, or 110 candela
- Strobe candela rating is clearly indicated on reflector
- Compatible with ADA requirements (refer to important installation information on page 2)
- Diode polarized input for connection to reverse polarity, supervised notification appliance circuit (NAC)
- In/out wiring is accessible from front of housing providing easy access for installation, inspection, and testing
- Regulated circuit design ensures consistent output
- Rugged, high impact, flame retardant thermoplastic housing available in red or white
- Covers are available separately to convert housing color

TrueAlert notification appliance design provides flexible, easy, and convenient semi-flush or surface wall mounting:

- Easily mounts to single gang, double gang, or 4-inch square outlet box
- In/out wiring terminals for 18 AWG to 12 AWG wire
- Rear of housing does not extend into box

Optional adapters and wire guard:

- Mounting adapters are available to cover surface mounted electrical boxes and to adapt to Simplex[®] 2975-9145 boxes
- UL listed red wire guard is available for semi-flush or surface mounting





TrueAlert Non-Addressable Strobes are Available in Red with White Lettering and White with Red Lettering

Description

TrueAlert non-addressable free-run strobes

provide quick and convenient installation using a flexible mounting design. The strobe housing is a rugged, one-piece assembly (including lens) that mounts to single gang, double gang, or 4" square standard electrical box. Wiring terminals are accessible from the front of the housing, providing easy access for installation, inspection, and testing. The cover can be quickly removed (a tool is required) and when in place, the entire assembly is impact and vandal resistant. Separate covers are available for color conversion.

Strobe Selection

Proper selection of visible notification is dependent on occupancy, location, local codes, and proper applications of: the *National Fire Alarm Code* (NFPA 72), ANSI A117.1; the appropriate model building code: BOCA, ICBO, or SBCCI, and the application guidelines of the Americans with Disabilities Act (ADA).

This product has been approved by the California State Fire Marshal (CSFM) pursuant to Section 13144.1 of the California Health and Safety Code. See CSFM Listing 7125-0026:235 for allowable values and/or conditions concerning material presented in this document. It is subject to re-examination, revision, and possible cancellation. Accepted for use – City of New York Department of Buildings – MEA35-93E. Additional listings may be applicable; contact your local Simplex product supplier for the latest status. Listings and approvals under Simplex Time Recorder Co. are the property of Tyco Safety Products Westminster.

Product Selection

Free-Run Visible Notification Appliances (Strobes)

Model Number	Strobe Output Rating			Housing Color	
	15 cd	75 cd	110 cd	riousing color	
4904-9168	✓			Red with white "FIRE" lettering	
4904-9169		✓			
4904-9170			1		
4904-9171	✓				
4904-9172		1		White with red "FIRE" lettering	
4904-9173			✓		

Adapters

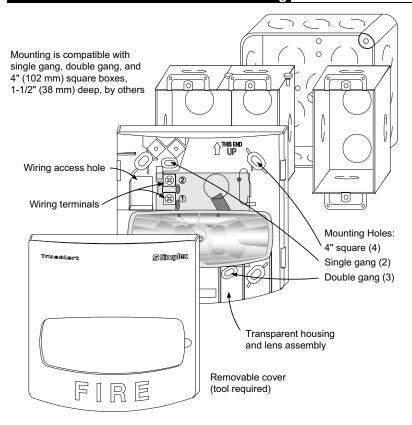
Model	Description		Dimensions	
4905-9937	Surface mount red adapter skirt	Use to cover 1-1/2" deep	5-3/8" H x 5-1/4" W x 1-5/8" D (136 mm x 133 mm x 41 mm) Total depth with strobe = 4-3/8" (111 mm)	
4905-9940	Surface mount white adapter skirt	surface mounted boxes		
4905-9931	Adapter plate, red, for mounting to Simplex 2975-9145 Box (typically for retrofit, may be mounted vertical or horizontal)		8-5/16" x 5-3/4" x 0.060" Thick (211 mm x 146 mm x 1.5 mm)	
2975-9145	Red mounting box, requires Adapter Plate 4905-9931		7-7/8" x 5-1/8" x 2-3/4" Deep (200 mm x 130 mm x 70 mm)	

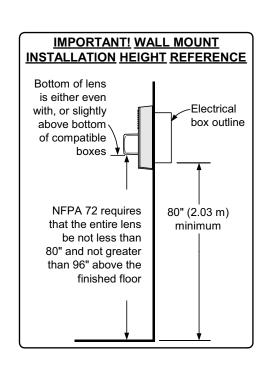
Covers and Guard

Model	Description	Dimensions	
4905-9992	Red cover with white "FIRE" lettering	5-1/8" H x 5" W x 1-1/2" D	
4905-9993	White cover with red "FIRE" lettering	(130 mm x 127 mm x 38 mm)	
4905-9961*	Wire guard with mounting plate, red, compatible with semi-flush or surface mounted boxes	6-1/16" H x 6-1/16" W x 3-1/8" D (154 mm x 154 mm x 79 mm)	

^{*} UL listed by Space Age Electronics Inc.

Semi-Flush or Surface Strobe Mounting





Specifications

General Specifications			
Rated Voltage Range	UL Listed Range	Regulated 24 VDC; see Note 1 below	
	ULC Listed Range	20 VDC to 30 VDC per ULC S526-M87	
Housing Dimensions (including lens)		5-1/8" H x 5" W x 2-3/4" D (130 mm x 127 mm x 70 mm)	
Temperature Range		32° to 122° F (0° to 50° C)	
Humidity Range		10% to 93%, non-condensing at 100° F (38° C)	
Connections		Terminal blocks for 18 AWG to 12 AWG (0.82 mm ² to 3.31 mm ²); two wires per terminal for in/out wiring	

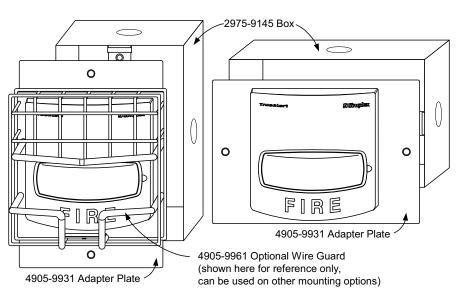
Strobe Specifications

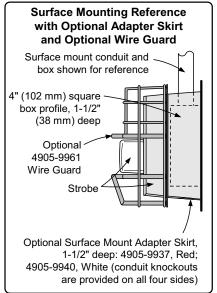
Flash Rate		1 Hz			
Maximum RMS Current Rating per Strobe Output (see Note 2 below)		15 cd	75 cd	110 cd	
		76 mA	192 mA	227 mA	
Reference Currents	18 VDC	68 mA	171 mA	202 mA	
at other voltages	24 VDC	51 mA	128 mA	151 mA	

NOTES:

- 1. "Regulated 24 VDC" refers to the voltage range of 16 to 33 VDC per UL Standard 1971, Signaling Devices for the Hearing Impaired, changes effective May 1, 2004. This voltage range is the absolute operating range. Operation outside of this range may cause permanent damage to the appliance. Please note that 16 VDC is the lowest operating voltage that is allowed at the last appliance on the NAC under worst case conditions.
- 2. The maximum RMS current listed is the device nameplate rating. Strobe designs are constant wattage and the maximum RMS current rating occurs at the lowest allowable operating voltage. (RMS is root mean square and refers to the effective value of a varying current waveform.)

Installation Reference, Adapter Plate, Guard, and Adapter Skirt





55 Simpley	Tyco Safety Products Westminster • Westminster, MA • 01441-0001 • USA	S4904-0005-5 9/2004
^r yco, Simplex, the Simplex logo, and Alarm Code are registered trademark	TrueAlert are trademarks of Tyco International Services AG or its affiliates in the U.S. and/or other countrie ks of the National Fire Protection Association (NFPA).	ss. NFPA 72 and National Fire